

# KURNELL RESOURCES FACILITY

# Pollution Incident Response Management Plan (PIRMP)

# **RECORD OF PIRMP TESTING & REVIEW**

PIRMP Revision No.	Date PIRMP Reviewed	Date PIRMP Tested	PIRMP Test Method	Test Records Location	PIRMP Reviewed	Next Scheduled Date
Rev_3	25 March 2019	25 March 2019	Desktop review	\\KLFDC\Public\08. Engineering& Administration\Environmental Management\EMP	Rob Young Ben Warner	March 2020
Rev_4	26 March 2020	26 March 2020	Desktop review	\\KLFDC\Public\08. Engineering& Administration\Environmental Management\EMP	Rob Young Ben Warner	March 2021
Rev_5	31 March 2021	31 March 2021	Drill	\\KLFDC\Public\08. Engineering& Administration\Environmental Management\EMP	Rob Young Elena Ivanova	March 2022
Rev_6	5 April 2022	5 April 2022	Desktop review	\\KLFDC\Public\08. Engineering& Administration\Environmental Management\EMP	Gabrielle Pei Tiatia	April 2023
Rev_7	9 March 2023	9 March 2023	Drill	\\KLFDC\Public\08. Engineering& Administration\Environmental Management\EMP	Gabrielle Pei Tiatia Rob Young	March 2024



# CONTENTS

1.	INTRODUCTION	3
1.1	DEFINITIONS	4
2.	LIKELY HAZARDS TO HEALTH AND ENVIRONMENT	4
2.1	RISK MATRIX	6
2.2	POLLUTANT INVENTORY ON THE PREMISES	7
3.	PRE-EMPTIVE ACTIONS	7
4.	SAFETY EQUIPMENT	10
5.	CONTACT DETAILS AND NOTIFICATION PROCEDURE	11
5.1	WHO NEEDS TO BE NOTIFIED?	11
5.2	INTERNAL POLLUTION INCIDENT REPORTING	11
5.3	EXTERNAL POLLUTION INCIDENT REPORTING	1 <b>2</b>
5.4	NOTIFICATION TO LANDHOLDERS AND COMMUNITY	13
6.	MINIMISING HARM TO PERSONS ON THE PREMISES	13
7.	POLLUTION INCIDENT RESPONSE MANAGEMENT PROCEDURE PROTOCOL	14
8.	AVAILABILITY OF THIS PLAN	14
9.	STAFF TRAINING	14
10.	TESTING AND REVIEW	15
11.	MAPS	15
APF	PENDIX 1: BREEN PIRMP PROCESS	16
APF	PENDIX 2: SITE OVERVIEW	17
APF	PENDIX 3: SAFETY AND POLLUTION RESPONSE EQUIPMENT LOCATION (WHOLE SITE)	18
	PENDIX 4: SAFETY AND POLLUTION RESPONSE EQUIPMENT LOCATION (RECYCLING PLANT AND MAT DCESSING)	
	PENDIX 5: HAZARDOUS MATERIALS STORAGE & SAFETY AND POLLUTION RESPONSE EQUIPMENT CATION (OFFICE/WORKSHOP/WEIGHBRIDGE/OPERATIONS SHED)	20
APF	PENDIX 6: SAFETY AND POLLUTION RESPONSE EQUIPMENT LOCATION (GSW AND SOIL RECYCLING) .	21

Pollution Incident Response Management Plan (PIRMP)	Revision # 07	Date: March 2023	Page 2 of 22
---	---------------	------------------	--------------



### 1. INTRODUCTION

Breen Resources Pty Ltd (Breen) owns and operates the Breen Resources Facility at 330 Captain Cook Drive, Kurnell. The Breen Resources Facility receives excavated materials and selected construction and demolition (C&D) waste for recovery and carries out site restoration by application of residual materials, generated during the resource recovery process, to land (landfilling).

The Breen Resources Facility operates in accordance with two Environment Protection Licences (EPL 4608 and EPL 20697) issued by the Environment Protection Authority (EPA) under the *Protection of the Environment Operations Act 1997 (POEO Act)*.

The landfill operation is undertaken in accordance with conditions stipulated in EPL 4608. The recycling facilities are operated in accordance with conditions stipulated in EPL 20697.

In accordance with the *Protection of the Environment Operations Act 1997 (the POEO Act)*, the holder of an Environment Protection Licence must prepare, keep, test and implement a Pollution Incident Response Management Plan (PIRMP) that complies with *Part 5.7A of the POEO Act* in relation to the activity to which the licence relates.

This PIRMP has been prepared in accordance with the requirements of *Part 5.7A of the Protection of the Environment Operations Act 1997 (POEO Act)* and *Part 3A of the Protection of the Environment Operations (General) Regulation 2009 (POEO (General) Regulation)* to provide personnel with a framework defining the way pollution incidents are managed, reported and communicated to the general community, and to the relevant NSW government authorities and services.

As defined by the *EPA Guideline: Pollution Incident Response Management Plans (March 2020)*, the purpose of this plan is to:

- Ensure comprehensive and timely communication about a pollution incident to staff at the premises, the Environment Protection Authority (EPA), other relevant authorities specified in the Act (such as local councils, NSW Health, SafeWork NSW, and Fire and Rescue NSW) and people outside the facility who may be affected by the impacts of the pollution incident;
- Minimise and control the risk of a pollution incident at the facility by requiring identification of risks and the development of planned actions to minimise and manage those risks; and
- Ensure that the plan is properly implemented by trained staff, identifying persons responsible for implementing it, and ensuring that the plan is regularly tested for accuracy, currency and suitability.

If a pollution incident occurs so that material harm to the environment (within the meaning of *s. 147 of the POEO Act*) is caused or threatened, the person carrying on the activity will immediately implement this plan in relation to the activity required by *Part 5.7A of the POEO Act*.

Pollution Incident Response Management Plan (PIRMP)	Revision # 07	Date: March 2023	Page 3 of 22
---	---------------	------------------	--------------



#### 1.1 **DEFINITIONS**

POEO Act defines pollution as: "Pollution means— water pollution, or air pollution, or noise pollution, or land pollution."

The POEO Act defines a pollution incident as: "Pollution incident means an incident or set of circumstances during or as a consequence of which there is or is likely to be a leak, spill or other escape or deposit of a substance, as a result of which pollution has occurred, is occurring or is likely to occur. It includes an incident or set of circumstances in which a substance has been placed or disposed of on premises, but it does not include an incident or set of circumstances involving only the emission of any noise."

The POEO Act (s. 147) defines material harm to the environment as:

- (1) For the purposes of this Part -
  - (a) harm to the environment is material if:

(i) it involves actual or potential harm to the health or safety of human beings or to ecosystems that is not trivial, or

(ii) it results in actual or potential loss or property damage of an amount, or amounts in aggregate, exceeding \$10,000 (or such other amount as is prescribed by the regulations), and

- (b) loss includes the reasonable costs and expenses that would be incurred in taking all reasonable and practicable measures to prevent, mitigate or make good harm to the environment.
- (2) For the purposes of this Part, it does not matter that harm to the environment is caused only in the premises where the pollution incident occurs.

#### 2. LIKELY HAZARDS TO HEALTH AND ENVIRONMENT

The Breen Resources Facility accepts construction and demolition waste for recovery and non-recyclable (nonputrescible) waste for disposal. It also accepts Virgin Excavated Natural Material (VENM) for landfill closure and Parklands construction.

Identified hazards to health and the environment on site are detailed in the table below. Each potential hazard has been assessed in accordance with the Breen Risk Assessment matrix which is discussed in section 2.3 of this plan.



Potential Hazard	Likelihood of Occurrence	Events that could increase likelihood	
Dust	12 - Medium	Dry, windy conditions	
Odour	1 - Low	Still conditions during the day, followed by cold, still night	
Noise	1 - Low	Specific activities outside normal operations	
Fuel Spill	7 - Medium	Bund failure, plant and equipment failure	
Oil/Lube spill	4 - Low	Bund failure, plant and equipment failure	
Chemical spill	7 - Medium	Increase current low volumes of chemical storage	
Fire	13 - Medium	Prolonged dry weather, incompatible waste types being mixed, smoking occurring outside of the designated areas	
Leachate dam overflow	5 - Low	Prolonged wet weather	
Contaminated Fill (asbestos)	3 - Low	Lack of governance relating to verification of source material or lack of inspections	
Discovery of Radioactive Material	1 - Low	Lack of governance relating to verification of source material arriving at the site or lack of inspections	
Stormwater contamination	5 - Low	Contaminated storm water runoff (sediments and or leachate) from the site resulting from prolonged wet weather	
Discovery of hazardous waste	5 - Low	Increasing gate fees and NSW waste levy on special and restricted wastes may lead to customers attempting to dispose of more hazardous materials (asbestos etc) Non-compliance with Standards for Managing Construction Waste in NSW	



# 2.1 RISK MATRIX

Each potential hazard has been assessed in accordance with the Breen Risk Assessment matrix as discussed in the table below.

	Consequence				
	Negligible Injury	Minor Injury –	Moderate –	Major– Injury	Catastrophic
	– First aid	Injury requiring	Injury requiring	resulting in	Injury – Injuries
	treatment	medical	extensive	permanent	resulting in
		treatment	medical treatment	incapacitation	single or multiple deaths
	Negligible or no quality	Minor quality damage/impact	Significant quality	Major quality damage/impact	Extensive quality damage/impact
	damage/impact		damage/impact		
	Negligible or no environmental	Minor environmental	Significant environmental	Major environmental	Extensive environmental
	damage/impact	damage/impact	damage/impact	damage/impact	damage &
					biodiversity degradation
	Negligible	Minor financial	Substantial	Significant	Extreme
Likelihood	financial loss	loss \$5K-\$50K	financial loss	financial loss	financial loss
	<=\$5K		\$50K-\$500K	\$1 <i>m</i> +	\$5m+
Almost certain	11	16	20	23	25
	Medium	High	High	Extreme	Extreme
Likely	7	12	17	21	24
	Medium	Medium	High	High	Extreme
Possible	4	8	13	18	22
	Low	Medium	Medium	High	High
Unlikely	2	5	9	14	19
	Low	Low	Medium	Medium	High
Very Unlikely	1	3	6	10	15
	Low	Low	Low	Medium	High

Pollution Incident Response Management Plan (PIRMP)	Revision # 07	Date: March 2023	Page 6 of 22
---	---------------	------------------	--------------



## 2.2 POLLUTANT INVENTORY ON THE PREMISES

Breen has an inventory of hazardous substances and their Safety Data Sheets (SDS) are available at the site office. This inventory is updated on a regular basis.

Inventory of pollutants stored on site are detailed in the table below.

Name	Hazardous?	Amount Stored	Location & Method of Storage
Fuel (diesel)	Yes	20,000 L	Self-bunded above ground storage tank – refer to map below
Oil	Yes	2500 L	Workshop (bunded) – refer map below
Coolant	Yes	100 L	Workshop (bunded) – refer map below
10ft Dangerous Goods Container	Yes	700 L	Self-bunded chemical storage container – refer map below
Regenesis (Oxidizer)	Yes	3,500 KG	Brown container opposite workshop (locked) – refer map below
Miscellaneous Workshop Chemicals	Yes	60 L – 200L	Workshop (bunded in chemical area and bunded pallets) – refer map
Compressed Gasses	Yes	60 L – 100L	Workshop – refer map
Cleaning Chemicals	Yes	20 L	Kitchen Store – refer map

#### 3. PRE-EMPTIVE ACTIONS

Control measures to minimise or prevent the risk of harm to the environment or human health arising from landfilling and recycling activities are described in the table below.

Potential Hazard	Pre-emptive Actions					
Dust	<ul> <li>Use of two water trucks (approx. 12,000L) used on the site to supress dust on haul roads during summer months and one water truck during winter months (or as conditions require), additional portable water tanks and water storage is also available on site. Sprinklers used to supress dust on gypsum and recycled aggregate stockpiles and screening/crushing plant.</li> <li>Gypsum processing operations cease in windy conditions when wind exceeds 20km/hr from the north-west, north or north-east direction (towards the new residential suburbs).</li> <li>Regular site inspections conducted by site supervisors and engineers.</li> </ul>					
Pollution Incident Response Management	lan (PIRMP) Revision # 07	Date: March 2023	Page 7 of 22			



Potential Hazard	Pre-emptive Actions
	<ul> <li>Stop work operations if dust controls are not working</li> </ul>
Odour	<ul><li>Use of appropriate daily and intermediate cover.</li><li>Putrescible waste is not accepted.</li></ul>
Noise	<ul> <li>Use of noisy equipment in isolated and low-lying areas of the site.</li> <li>All machinery is regularly maintained and serviced to ensure compliance with manufacturers standards.</li> </ul>
	<ul> <li>Operate machinery strictly within operation hours</li> <li>Selection of acoustically efficient device, plant and equipment for the task or application or with acoustic insulation.</li> </ul>
Fuel Spill	<ul> <li>Use of hydrocarbon spill response kits.</li> <li>Use appropriately sized bunding of above ground storage tanks.</li> <li>Staff training - tool box talks and safety meetings.</li> <li>Regular inspections of tanks, plant and equipment.</li> <li>Undertake regular groundwater monitoring in accordance with EPL4608.</li> </ul>
Oil/Lube Spill	<ul> <li>Use of hydrocarbon spill response kits.</li> <li>Use appropriately sized bunding of above ground oil storage tanks.</li> <li>Regular inspections of plant and equipment.</li> <li>Staff training - tool box talks and safety meetings.</li> <li>Undertake regular groundwater monitoring in accordance with EPL4608.</li> </ul>
Chemical Spill	<ul> <li>Storage of limited volumes of chemicals in a dry locked store.</li> <li>Use of chemical spill kits.</li> <li>Staff training - tool box talks and safety meetings.</li> <li>Use of appropriate PPE (gloves, mask).</li> <li>Undertake regular groundwater monitoring in accordance with EPL4608.</li> </ul>
Fire	<ul> <li>Use of water carts with water cannons, readily available water from dams on site.</li> <li>Additional portable water is available in water tanks.</li> <li>Inspection by NSWFB of premises to familiarise site layout and hazards.</li> <li>Smoking being restricted to designated areas away from any waste.</li> </ul>

Pollution Incident Response Management Plan (PIRMP)	Revision # 07	Date: March 2023	Page 8 of 22
---	---------------	------------------	--------------



Potential Hazard	Pre-emptive Actions			
	<ul> <li>Segregation of waste types to ensure like materials are grouped together.</li> <li>Regular fire inspection of landfill areas</li> <li>Analyse data collected from the thermal monitoring probes installed at the eastern part of the landfill.</li> <li>Fire extinguishers on most plant and infrastructure that is regularly serviced.</li> <li>Cover material readily available on site.</li> <li>Undertake regular gas monitoring in accordance with EPL4608</li> </ul>			
Leachate Spill	<ul> <li>Leachate management plan.</li> <li>Appropriately sized leachate management system.</li> <li>Manage the evaporation of leachate on site.</li> <li>Regular monitoring and inspection to ensure the leachate management system properly maintained.</li> <li>Undertake regular groundwater monitoring in accordance with EPL4608.</li> </ul>			
Contaminated Fill	<ul> <li>Review waste classification reports prior to acceptance.</li> <li>Inspection of all material at the weighbridge and in accordance with NSW EPA's <i>Standards for Managing Construction Waste in NSW</i></li> <li>Inspection of material when being tipped in its final location.</li> <li>Scientific analysis of material as required.</li> <li>Undertake regular groundwater monitoring in accordance with EPL4608.</li> <li>Waste classification reports prior to acceptance.</li> </ul>			
Discovery of Radioactive Material	<ul> <li>Waste classification reports prior to acceptance.</li> <li>Confirmation that retrieved metal is free from Radioactive material by Metal Recyclers.</li> </ul>			
Stormwater Contamination	<ul> <li>Appropriately sized stormwater detention ponds.</li> <li>Clear separation of leachate and stormwater.</li> <li>Stormwater flows directed to the appropriate collection systems to prevent any discharge from the site (e.g. silt and sediment traps, berms).</li> <li>Regular monitoring and inspection to ensure system is maintained in a proper condition.</li> </ul>			
Discovery of Hazardous Waste	<ul> <li>Staff training - tool box talks and safety meetings.</li> <li>Notification of appropriate authorities.</li> <li>Involvement of senior management.</li> <li>Inspection of all material at the weighbridge.</li> </ul>			
Pollution Incident Response Managemer	tt Plan (PIRMP) Revision # 07 Date: March 2023 Page 9 of 22			



Potential Hazard	Pre-emptive Actions
	<ul> <li>Inspection of material when being tipped in its final location.</li> </ul>

# 4. SAFETY EQUIPMENT

Breen has the following safety equipment readily available to staff, used to minimise the risk to human health and the environment:

- Hard Hats
- Safety glasses (tinted and non-tinted)
- Hats
- Sun cream
- Clothing (long sleeve, robust clothes)
- Safety boots
- Respirators/Masks (P2 or greater)
- Overalls (disposable)
- Gloves (leather and synthetic)
- First aid kits
- Spill kits
- · Fire extinguishers
- Defibrillator

All safety equipment is stored in the site office and available during working hours. As noted above, Breen has the inventory of hazardous substances and their SDS details available at the site office. Spill kits are in the workshop. Fire extinguishers are in all areas and mobile plant.

Each item of equipment operated on the site has a safe work method statement (SWMS) that contains specific risks and management methods to minimise risks to human health and the environment. These SWMS are routinely reviewed, discussed at site safety meetings and training on the SWMS is provided to all staff. These SWMS are available at the site office.

Pollution Incident Response Management Plan (PIRMP) Revision # 07 Date: March 2023 Page 10 of 22
--



### 5. CONTACT DETAILS AND NOTIFICATION PROCEDURE

#### 5.1 WHO NEEDS TO BE NOTIFIED?

Under *s. 148 of the POEO Act*, Breen has a duty to immediately notify (i.e. via phone) each relevant authority of a pollution incident if there is a risk of material harm to the environment (see Section 1of this plan for definitions). According to the provisions of *s. 150 of the POEO Act*:

- (1) The relevant information about a pollution incident required under section 148 consists of the following -
  - (a) the time, date, nature, duration and location of the incident,
  - (b) the location of the place where pollution is occurring or is likely to occur,
  - (c) the nature, the estimated quantity or volume and the concentration of any pollutants involved, if known,
  - (d) the circumstances in which the incident occurred (including the cause of the incident, if known),
  - (e) the action taken or proposed to be taken to deal with the incident and any resulting pollution or threatened pollution, if known,
  - (f) other information prescribed by the regulations.
- (2) The information required by this section is the information known to the person notifying the incident when the notification is required to be given.
- (3) If the information required to be included in a notice of a pollution incident by subsection (1) (c), (d) or (e) is not known to that person when the initial notification is made but becomes known afterwards, that information must be notified in accordance with section 148 immediately after it becomes known.

#### 5.2 INTERNAL POLLUTION INCIDENT REPORTING

If a pollution incident occurs, Breen Resources Facility workers and Occupiers will immediately notify one or more of the following personnel:

Contact	Role	Telephone Number
Damien Vella	CEO	0420 890 065
Michael Glass	Chief Operations Officer	0429 956 194
lan Spencer	Sales and Marketing Manager	0418 274 468
Rob Young	Health and Safety Manager	0412 058 244
Jason Carruthers	Operations Manager – Resource Recovery	0431 422 497
Ben Warner	Engineering Services Manager	0402 232 619
Gabrielle Pei Tiatia	Environmental Engineer	0466 383 059

Contact details are also displayed as posters at various locations on site, to improve accessibility during an emergency.

Pollution Incident Response Management Plan (PIRMP)	Revision # 07	Date: March 2023	Page 11 of 22
---	---------------	------------------	---------------



These 24-hour site contacts, listed in the table above, are authorised to contact the relevant agencies and government authorities when required.

Ensure safety is first on site. If an injury occurs **DIAL 000** and provide the following information:

Company: Breen Resources Pty Ltd

Site Address: 330 Captain Cook Drive, Kurnell

Nearest Cross Street: Lindum Road

If Occupiers have not already been otherwise alerted, an Occupier must be contacted immediately following a pollution incident.

Contact	Role	Telephone Number
Edwin Smith	Regyp Site Manager	0402 183 461
Phil Burnapp	Concrete Recyclers Site Manager	0407 258 292

Reporting of incidents will be in accordance with the Breen's Incident Reporting and Investigation Procedure.

#### 5.3 EXTERNAL POLLUTION INCIDENT REPORTING

Under the provisions of s. 101 of the POEO (General) Regulation 2009:

- (1) For the purposes of section 149 of the of the POEO Act, a pollution incident that is required to be notified under section 148 of the Act
  - (a) is to be notified verbally to each relevant authority, and
  - (b) is to be followed by notification in writing within 7 days of the date on which the incident occurred.
- (2) For the purposes of section 149 of the Act, notification of the EPA may be achieved by telephoning the EPA environment line.

**Note:** Section *150(2)* of the of the POEO Act provides that the information contained in a notification is to be the information known when the notification occurs. Therefore, if information becomes known between the immediate notification given verbally and the time when written notification is required to be given, that new information will be required to be notified immediately after it becomes known and to be included in the written notification.

Pollution Incident Response Management Plan (PIRMP)	Revision # 07	Date: March 2023	Page 12 of 22
---	---------------	------------------	---------------



Pollution incidents must be notified via phone **immediately** as required in the order listed below:

Authority	Telephone Number
1. NSW Environment Protection Authority (EPA) - 'Environment Line'	131 555
2. SafeWork NSW	13 10 50
3. Sutherland Shire Council (the Local Authority)	(02) 9710 0333
4. Fire and Rescue NSW*	1300 729 579
5. NSW Health	(02) 9391 9000
6. NSW Ministry of Health (via Public Health Units)	(02) 9382 2222 or 1300 066 055
7. ANSTO (Radioactive materials) (if relevant)	(02) 9717 3111

\* Note that if the pollution incident required immediate assistance from emergency services (i.e. 000 was called), Fire and Rescue (NSW) **do not need** to be called again.

## 5.4 NOTIFICATION TO LANDHOLDERS AND COMMUNITY

In the event of a pollution incident, Breen has the following processes for contacting the community:

- When an incident occurs, Breen will immediately contact the local authorities listed in Section 5.3 of this plan.
- Breen will consult with the local authorities to determine if the community is to be notified of the pollution incident. Breen will discuss with the authorities the most relevant communication strategy (e.g. social networking groups, direct contact with those potentially impacted).
- Contact with the community to be then completed as per the agreed communication strategy.
- The results of the investigation of any pollution incident resulting in material harm will be placed on Breen's webpage.

#### 6. MINIMISING HARM TO PERSONS ON THE PREMISES

Breen has a central evacuation meeting place that is located adjacent to the site office. All Breen Resources Facility workers and Occupiers are contactable on mobile and 2-way if an evacuation is required. An evacuation procedure is documented and on display in the site office.

The site (where hazardous material is stored) is fenced and alarmed to ensure hazardous materials are secure and cannot be tampered with.

During any incident response, the progress and proposed next steps are to be communicated to relevant stakeholders, government authorities, relevant agencies, and Breen's senior management.

Pollution Incident Response Management Plan (PIRMP)	Revision # 07	Date: March 2023	Page 13 of 22
---	---------------	------------------	---------------



## 7. POLLUTION INCIDENT RESPONSE MANAGEMENT PROCEDURE PROTOCOL

Breen's PIRMP activation protocol is summarised in **Appendix 1**.

#### 8. AVAILABILITY OF THIS PLAN

The PIRMP is available in printed form at the premises. An electronic copy of the PIRMP is also available on the Breen Management System (Skytrust). The PIRMP is publicly available on the company website. It must also be made available at the request of an authorised EPA officer, response agencies during an incident, and members of the public on request.

#### 9. STAFF TRAINING

The main objective of PIRMP staff training is to inform staff on how to effectively respond to pollution incidents. Staff training can be delivered in various ways including:

- Induction process;
- Toolbox talks;
- Desktop scenario exercises;
- Formal staff training on incident management; and/or
- On-site pollution management exercises

All Breen personnel are trained to respond to emergency scenarios, including pollution incidents. Changes to the PIRMP are communicated through staff training. Staff training takes the form of ensuring staff are aware of the location of the plan and its contents. It also ensures that the relevant contact personnel are known by staff in the case an incident occurs.

During regular site safety meetings, hazards and Breen's responses to these hazards are discussed. Preventative measures (refer to Section 3 of this plan) are raised in this forum.

Staff training will be conducted every 12 months (when the PIRMP is reviewed) and/or when the PIRMP is activated. Records of staff training will be saved in Breen's internal filing system.

Pollution Incident Response Management Plan (PIRMP)	Revision # 07	Date: March 2023	Page 14 of 22
---	---------------	------------------	---------------



## 10. TESTING AND REVIEW

Testing of this PIRMP will be coordinated by the Health and Safety Manager, Engineering Services Manager and or Environmental Engineer to ensure the information is accurate and up to date, and that the plan is capable of being implemented in a workable and effective manner.

*The POEO (General) Regulation* states that the testing must be performed routinely at least once every 12 months and within 1 month of any pollution incident.

To meet this requirement one of two methods is used for PIRMP testing:

- · Desktop simulation desktop simulation completed by a competent person; or
- Emergency drill mock emergency or emergency drill, involving all workers. The emergency drill typically
  has both safety and environmental components, although may instead consist of two separate emergency
  drills to test these components.

A detailed record of the PIRMP testing is prepared after each test is undertaken. The dates of testing and the name of members who conducted or participated in the testing are included in the test report. If the test identifies any shortcomings in the plan, it will be corrected, and appropriate non-conformance actions will be undertaken. The plan will be reviewed and updated according to the following:

- 12 months from the last update;
- · Within one month of a pollution incident; and/or
- As identified after testing of the plan.

#### 11. MAPS

The appendices contain drawings that show the following:

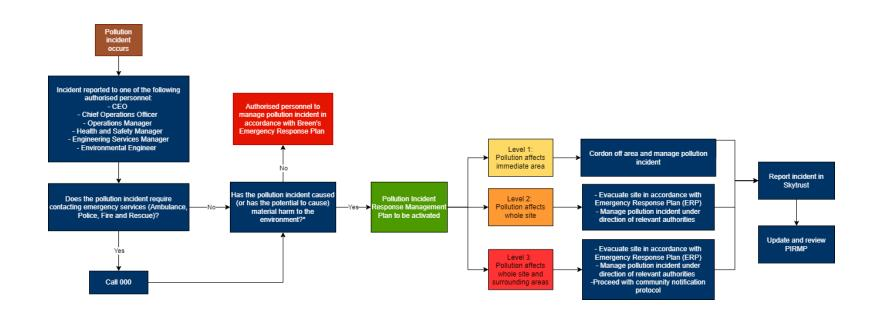
- Breen's PIRMP activation process (Appendix 1);
- Premises location and boundaries (Appendix 2);
- Location of processing areas and UHF channels (Appendix 2);
- Safety and pollution response equipment location (Appendix 3, 4, 5 and 6);
- Location of pollutants on the premises (Appendix 5);
- Location of stormwater drains on the premises (Appendix 7);
- Potential pollutant impact zone (i.e. surrounding area likely to be affected by a pollution incident) (**Appendix 7**)

Pollution Incident Response Management Plan (PIRMP) Revision # 07 Date: March 2023 Page 15 of 22
--



## **APPENDIX 1: BREEN PIRMP PROCESS**

\*As defined in the POEO Act (s. 147)



Pollution Incident Response Management Plan (PIRMP)	Revision # 07	Date: March 2023	Page 16 of 22
---	---------------	------------------	---------------

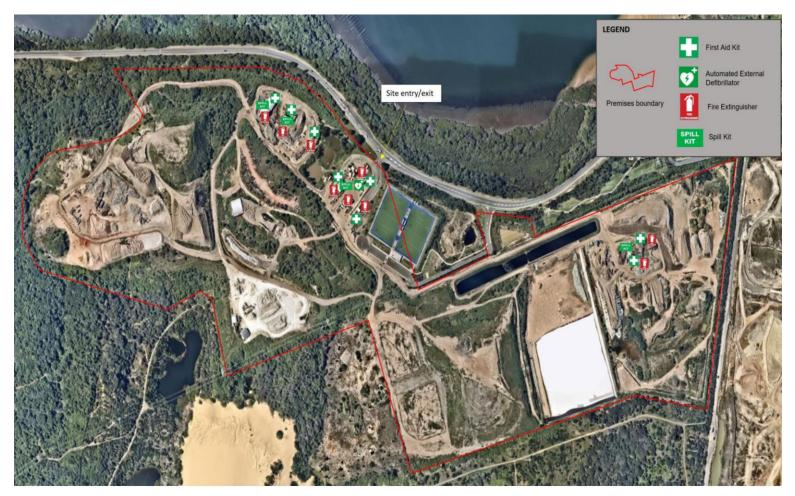


#### **APPENDIX 2: SITE OVERVIEW**



Pollution Incident Response Management Plan (PIRMP)	Revision # 07	Date: March 2023	Page 17 of 22
---	---------------	------------------	---------------






## APPENDIX 3: SAFETY AND POLLUTION RESPONSE EQUIPMENT LOCATION (WHOLE SITE)

Pollution Incident Response Management Plan (PIRMP)	Revision # 07	Date: March 2023	Page 18 of 22
---	---------------	------------------	---------------



APPENDIX 4: SAFETY AND POLLUTION RESPONSE EQUIPMENT LOCATION (RECYCLING PLANT AND MATERIAL PROCESSING)



Pollution Incident Response Management Plan (PIRMP)	Revision # 07	Date: March 2023	Page 19 of 22
---	---------------	------------------	---------------




APPENDIX 5: HAZARDOUS MATERIALS STORAGE & SAFETY AND POLLUTION RESPONSE EQUIPMENT LOCATION (OFFICE/WORKSHOP/WEIGHBRIDGE/OPERATIONS SHED)



Pollution Incident Response Management Plan (PIRMP)	Revision # 07	Date: March 2023	Page 20 of 22
---	---------------	------------------	---------------



# APPENDIX 6: SAFETY AND POLLUTION RESPONSE EQUIPMENT LOCATION (GSW AND SOIL RECYCLING)



Pollution Incident Response Management Plan (PIRMP)	Revision # 07	Date: March 2023	Page 21 of 22
---	---------------	------------------	---------------



#### **APPENDIX 7: POTENTIAL POLLUTANT IMPACT ZONE**



Pollution Incident Response Management Plan (PIRMP)	Revision # 07	Date: March 2023	Page 22 of 22
---	---------------	------------------	---------------